


A Simple, Traditional Worship Ceremony to Lord Ganesha that Anyone Can Perform—with English Translation, Illustrations And Internet Resources to Facilitate Learning the Chants



#### CHAPTER 24

# Home Puja A Simple, Traditional Worship Ceremony to Lord Ganesha that

Anyone Can Perform—with English Translation, Illustrations And Internet Resources to Facilitate Learning the Chants

HE HINDU FORM OF HOME WORSHIP, KNOWN AS puja, is unique in all the world. Quite fittingly, it arises from the magnanimous spirit of hospitality that Hindu people are famous for. All guests are received and treated as God in the Hindu home, and

God is no exception. During this daily morning rite, family members gather in their well-appointed shrine room to honor God as their royal guest. They receive Him warmly, offer a seat, serve water to quench His thirst, bathe and dress Him in beautiful clothes, burn the finest incense for His enjoyment, honor Him with light and flowers and feed Him a sumptuous meal. It is an intimate, personal interaction with God. Throughout the puja, the officiant chants sweetly to the Deity in Sanskrit, describing these kindly acts and beseeching His blessings. Finally, he thanks the Deity for His presence, bids Him farewell and humbly apologizes for any errors he may have committed. It is a ritual performed daily in millions of homes. In a sense, each Hindu has a private temple right in the home, and invites God to abide there, close to the family. Mystically,

it keeps open the channels to the superconscious, divine areas of the inner worlds, bringing peace, health, prosperity and happiness to family members. Intellectually, it keeps religious beliefs strong. Emotionally, it cultivates a burgeoning love of God, known as bhakti. Puja literally means "worship, adoration." Home puja is a personal version of the public puja performed in temples by priests. The forms of puja vary widely between Hinduism's four main denominations and its hundreds of lineages, but all puja finds its basis in sixteen offerings, *shodasha upachara*.

> These also vary somewhat, depending on the scriptural source that is followed, but one popular list is the following: 1) Avahanam, invoking; 2) Asanam, offering a seat; 3) Padyam, offering water for cleansing feet; 4) Arghyam, offering water for cleansing the palms; 5) Achamanīyam, sipping water; 6) Snānam, ceremonial bath; 7) Vastram, offering vestments; 8) Yajñopavitam, offering sacred thread; 9) Chandanam, offering sandalwood paste; 10) Pushpam, offering flowers; 11) Dhūpam, burning incense; 12) Dīpam, waving lighted camphor; 13) Naivedyam, offering food; 14) Añjali, praying with folded hands; 15) Pradakshinā, circumambulation; 16) Udvasanam, farewell. Lord Ganesha is the God honored and worshiped by all Hindus, so here we present a puja for this universally beloved, boon-giving Lord of Beginnings and Ruler

of Obstacles, which can be performed by anyone, young and old, Hindu or non-Hindu, Vaishnava or Shakta, Saiva or Smarta. It is Lord Ganesha who bridges all distinctions and unifies all peoples, and it is through His worship that we ultimately come to know all the other Gods.

For puja supplies, Deities and

more, visit www.minimela.com





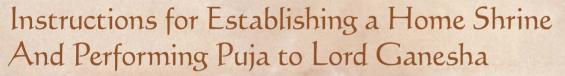


A young Hindu family share in morning worship, as father performs the traditional rite of worship called puja, honoring and invoking the blessings of the Elephant-Headed Lord of Dharma, the Deity worshiped by Hindus of all lineages.





Family members have donned traditional clothing and gathered in their shrine room for morning worship. They are just completing their preparations and are about to begin the daily ritual that keeps their home safe, harmonious and spiritually vibrant.



n performing the puja, preparation is of utmost importance— Also, puja is not performed or attended by women during their gathering flowers, cleaning the altar and puja tray, making ready the oil lamps and preparing the fruit and/or cooked food offering. It is common to chant a Ganesha mantra or softly sing devotional songs while performing these tasks. This quiets the mind and brings one's awareness close to Him. Indeed, all this preparation is an integral part of worship.

As you see in the photos, there are a number of traditional implements needed for the puja, such as a metal tray, holy water cups and spoons, ghee lamp, camphor lamp, as well as puja supplies, like holy ash and sandalwood paste. These are now available at Indian grocery stores, and online at www.minimela. com. For more information on setting up an altar, see Chapter the ground (with ankles crossed, right over the left). 22. "Hindu Home Sanctuary"

Before beginning the puja, check the altar to make sure all necessary articles are there, so that you don't have to interrupt the flow of puja to get a missing item. Arrange all the items the same way for each puja so you can reach automatically when needed, with those most frequently used closest at hand.

Hold the attitude that, as *pujari*, you are a servant of the Gods, a channel for the spiritual energies. Only thoughts of God are on your mind as you perform puja, thus enhancing the outpouring of divine blessings. Tradition provides a caution: you should never perform puja during or within 31 days of experiencing severe anger or other deep emotional upset, but it is all right to attend.

menses, or by anyone who has a wound that is bleeding. Puja is a yoga, or link, between this and inner worlds. Therefore, you must be at your best in mood and emotion to assist in making this connection. Before performing puja, you should be freshly dressed, clean and undistracted by daily concerns. Having bathed beforehand, enter the shrine room and prostrate.

The form of prostration differs for men and women. Men perform "eight-limbed obeisance," ashtanga pranama, a fully prone pose in which hands, chest, forehead, knees and feet touch the ground. Women perform "five-limbed obeisance," panchanga pranama, a kneeling pose in which hands, head and knees touch

When everything is ready, take your seat in a cross-legged posture in front of and to the left of the altar, facing the Deity but turned slightly to the right. Close your eyes, sit quietly for a moment and tune your nerve system to God Ganesha and the sacred puja you are about to perform. If others are attending, be careful not to sit directly in front of the Deity, thereby blocking their view of the altar. Generally one remains seated throughout the ritual, though in some shrines it may be more comfortable to stand during the *arati* or throughout the puja. When small children are in the home, the shrine room is locked so they do not disturb the contents. If a lockable room is not available, the altar is raised so as to be out of reach, and the puja is performed

standing up. Those attending will usually sit during most of the ceremony, then stand during the final arati. However, this again may be left to individual discretion in consideration of the height of the shrine.

During the ritual, you will be making many offerings. Most offerings are made with the right hand, never just the left, though there are occasions when both hands are used.

The offering of food is an important part of puja. Traditionally a simple dish of cooked rice is prepared especially for the Deity, with cooking utensils reserved for this purpose alone. If cooked food is not offered, then freshly cut fruit may be substituted. Keep the offering covered until the point in the puja when the pranas (life energies) of the food are offered to the Deity. Keeping the food covered helps to preserve purity and contain the pranas, which the Gods and *devas* can see, absorb, enjoy and reflect back to cleanse the auras of devotees. After the puja, the food offerings-along with holy ash (vibhuti), sacred water (tirtha), sandalwood paste (chandana), red powder (kumkuma) and flowers (pushpa)-are passed out and enjoyed as prasada.

A recording of sacred chanting from the Vedas may be played softly before the puja begins. At the high point, as the arati is presented, loud drums and nagasvaras resound. As the sacraments are passed out by the *pujari*, the divine musical ragas are heard softly played on the vina, or Vedic chanting or devotional songs may be played.

After the sacraments are passed out, encourage everyone to sit quietly for a while to enjoy the sannidhya, the ever-present feeling of the Divine, that the God, Gods, inner-plane gurus and devas suffuse in the shrine room. Such internalized worship naturally follows a puja. Those who perform daily japa will find this an ideal time for that sadhana.

Internalizing worship in this way gives you and all members of the family strength to face the outside world, its daily challenges and, yes, school tests. Internalizing worship is the core of the Sanatana Dharma. It is the root, stem and blossom of the highest chakra, the 1,000-petalled lotus. It is the force that gives the strength to resist temptation, to turn others from their bad ways and to face up to and live through birth karmas, prarabdha karmas, that are brought with you in this life. It gives the courage to resist making new, especially unwanted, karmas to be faced at a later date. It gives the willpower needed in this Kali Yuga to survive. It gives the love which provokes the understanding to overlook and forgive, then forget. Finally, internalized worship gives the peace of mind, the shanti, in which all saints, sages, mahatmas and great seers dwell, in their *jnana*, their wisdom, of how things work in their universe of which we are a vital part. Many people are hesitant to do puja, specific, traditional rites of worship, because they feel they don't have enough training or

don't understand the mystical principles behind it well enough. Most Hindus depend on the priests to perform the pujas and sacraments for them, or to train them to perform home puia and give them permission to do so through initiation, called diksha. However, simple pujas, such as this one, may be performed by anyone wishing to invoke grace from God, Mahadevas and devas. Mothers, daughters, aunts, fathers, sons, uncles, all may perform puja within their own home, and do, as the Hindu home is considered to be nothing less than an extension of the nearby temple.

The Ganesha puja presented on the following pages consists of a series of Sanskrit chants to be intoned while performing the indicated actions and visualizations. Each chant is given in three forms, first in Sanskrit's traditional Devanagari script, second in transliterated for those who speak English, and third in a



Unlike the puja we are presenting in this chapter, some home pujas are long and elaborate. Here a priest performs a lona Siva puja in an Indian home shrine during Mahasivaratri.

Puja, the worship of a murti through water, lights and flowers in temples and shrines, is the Agamic counterpart of the Vedic yajna rite, in which offerings are conveyed through the sacred homa fire. These are the two great streams of adoration and communion in Hinduism, drawn from Hinduism's two massive compendiums of revealed scripture—the Vedas and the Agamas.



freely-rendered English translation. Each translation is followed by detailed instructions to guide the pujari's actions.

The chants of the simple Ganesha puja given here are in Sanskrit, Hinduism's ancient scriptural language. Time spent mastering the pronunciation is time well spent. Ideally, training is received personally from a priest, pundit or other person proficient in Sanskrit, so that you can chant the verses properly. Such a teacher will generally begin by teaching the alphabet and will offer training in reading in the Devanagari script, as well as the transliteration to help English-speaking students. Learning Sanskrit is not mandatory, and for those who do not have a teacher, we have a voice recording of this entire puja for learning the mantras properly. It is available at www.himalayanacademy. com/audio/chants/. A key to Sanskrit pronunciation for the transliteration system used in this puja is available online at www. himalayanacademy.com/resources/sanskrit/.

#### **Devotion During Sacred Rituals**

While correct chanting is important, the essential part of any puja is devotion. Without love of God and the Gods, outer performance is of little value. But with true devotion, even the simplest puja can be a profoundly sacred experience. Devotion is facilitated by the belief that you really are communing with the Divine through puja, that the Gods and *devas* do actually hear your prayers, enjoy your intonations and respond by sending blessings that purify your aura and protect your home. Though you can't see them with your physical eyes, they are there nonetheless. As you perform or attend puja, visualize the Deity sitting before you, accepting your offerings, pleased to be in your company, delighted with your love and hospitality. Think of the God as a part of your fam-

emotional and spiritual. The greatest inhibiting factor in practicing bhakti yoga is the doubting, cynical, intellectual mind. Doubt and skepticism harden the heart and narrow the mind. The bloom of bhakti softens the heart and relaxes the intellect. Through bhakti yoga, the yoga of devotion, the combative mind

come strong and close.

becomes erased, absorbed into the consciousness of the One Self, the Being permeating all beings. With the help of devotion, you can soar within. You can not only pull away detachedly from unwholesome areas of the mind, but it is possible to keep yourself in an inward state of expanded consciousness."

ily, a grand being who is concerned with your welfare. Through

strong visualization and sincere devotion, your sensitivity to the

darshan will grow and your relationship with the Deity will be-

Cultivating devotion is called bhakti yoga. Satguru Sivaya

Subramuniyaswami stressed its importance in this way, "Bhakti

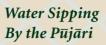
yoga is love on all levels of consciousness-physical, mental,

#### **Use and Care of the Shrine Room**

Keep the shrine spotlessly clean, and decorate it for festivals and special holy days. Visit your shrine before you leave the home, seeking blessings and protection as you leave its shelter, and go there again for purification upon returning. Worship in heartfelt devotion, so the Gods' grace flows freely toward you and loved ones. Make the shrine a refuge for all family members, a haven where they can find peace and solace, where they can connect with the Gods, offer their praise and pray for practical needs. Train your children to worship in the shrine before each important event in life, such as a major exam at school or when faced with a personal challenge or problem.

#### **HOME PUJA PREPARATION & PURIFICATION**

आचमनम् Āchamanam



ॐ सुमुखाय स्वाहा

ॐ एकदन्ताय स्वाहा



Aum sumukhāva svāhā Aum ekadantāva svāhā Aum gajakarnakāya svāhā

ॐ गजकर्णकाय स्वाहा

#### विघ्नेश्वर प्रार्थना Vighneśvara Prārthanā

Ganeśa Invocation

# ॐ शुक्लांबरधरं विष्णुं शशिवर्णं चतुर्भुजम् । प्रसन्न वदनं ध्यायेत सर्वविघ्नोपशान्त्रये॥

Aum suklambaradharam vishnum śaśivarnam chaturbhujam prasanna vadanam dhyayet sarvavighnopaśāntaye

Aum. O Lord dressed in splendid white, pervading the universe, shining radiantly like rays of the full moon, having four mighty arms and a charming, happy face, we meditate on you that all obstacles may be quelled.

#### संकल्पम Sankalpam

Dedication of Pūjā, Statement of Purpose

ॐ अद्य पूर्वोक्त एवंगुणसकल विशेषेण विशिष्टायां अस्यां शुभतिथौ ॐ महागणेश्वरं उद्दिश्य महागणेश्वरप्रीत्यर्थं महागणेश्वरप्रसादसिद्धार्थं यथा शक्ति (name of city) देशे (period of day) ध्यानावाहनादि गणेशपूजां करिष्ये। ॐ अप उपस्पृश्य



Aum! Hail to the God whose face is always shining! Aum! Hail to the God who has only one tusk! Aum! Hail to the God with huge elephant ears!

Holding the spoon with your left hand, take a spoonful of water from the cup and place it in the right palm to rinse the hand, letting the excess fall onto the floor or a tray. Put another spoonful of water into the right hand, intone "Aum sumukhāya svāhā" and sip the water. Repeat for the second and third lines, then rinse the right hand again.



Salute Lord Ganesa by holding hands in añjali mudrā, the prayerful pose. Then, while reciting the verse, tap your temples lightly with your knuckles three times, as in the photo. Alternatively, you may cross your arms before your face, the left hand tapping the right temple and vice versa. Return your hands to anjali mudrā while reciting the last words of the chant.

Five periods of the day (insert one in chant)	
उषः काल	ushaḥ kāla, dawn
गतः काल	prātaḥ kāla, morning
1ध्याहमाल	madhyāhnakāla, noon
नायङ्काल	sāyaṅkāla, evening
<b>ऊर्ध्व यामका</b> ल	ūrdhvayāmakāla, night

Aum adya pūrvokta evangunasakala viśeshena viśishtāyām asyām śubhatithau Aum Mahāgaņeśvaram uddiśya Mahāganeśvara prītyartham Mahāgaņeśvara prasāda siddhyartham yathā śakti (chant city) deśe (insert the time of day) dhyānāvāhanādi Ganeśa pūjām karishye

Aum apa upaspriśya

At this particularly auspicious moment, time and place, on this auspicious day, so that we may realize the fullness of your grace, to the best of our ability this (insert time of day) Ganesa pūjā we shall now perform. Aum. By touching pure water we become pure.

While reciting this statement of purpose, take a pinch of rice and hold it at chest height in your closed right palm, with open left hand underneath. Insert the time of day and the place where indicated. As you chant the last word, karishye, gently toss the rice toward the base of the image. Then, with



the left hand, place a spoonful of water into your right palm and ritually wash both hands with the water by wiping the palms together a few times as you recite "Aum apa upa spriśya." Once the sankalpam has been chanted, the pūjā must not be interrupted or abandoned until the concluding mantras are recited.

#### WORSHIP AND OFFERINGS BEGIN

आवाहनम् आसनम् Āvāhanam, Āsanam

Welcoming and **Offering a Seat** 

# ध्यायामि । आवाहयामि । रत्नसिंहासनं समर्पयामि ।

dhyāyāmi, āvāhayāmi, ratnasinhāsanam samarpayāmi

We now meditate on you, O Lord, and invite you to sit upon the jewel-studded, lion throne we have prepared for you.



Offer a pinch of rice to the Deity as you chant each of the three words before "samarpayāmi." Visualize Ganeśa seated on a gemstudded throne before you, smiling, full of blessings, waiting to be honored as a guest in your home.

We now humbly bathe each of your white lotus feet and gently wash each of your precious hands, Lord Ganesa.

With your right hand offer a spoonful of pure water by holding it up before the Deity momentarily and then placing it in the tirtha cup. This is how all water offering is done throughout the pūjā. As you chant the first line, visualize yourself bathing the feet of Ganeśa. Offer a second spoonful of pure water as you intone the next line and visualize yourself washing His hands.

स्नानम Snānam Ritual Bathing

# ॐ सुरसिन्धुसमानीतं सुवर्णकलशस्थितम् । स्नानार्थं गृह्यतां शम्भो सलिलं विमलं गणेश ॥ गङ्गारनानं समर्पयामि

Aum surasindhu samānītam suvarnakalasāsthitam | snānārtham grihyatām śambho salilam vimalam gaņeśa | gangāsnānam samarpayāmi

We now bathe you, beloved Lord Ganesa, the pure one, with the water that was brought from the Ganges in the golden pot. We have bathed you in sacred Ganga water.

#### अलङ्कारम Alaṅkāram

#### Adornment and Offerings

वस्त्रार्थं मङ्गलाक्षतान् समर्पयामि उपवीतार्थं मङ्गलाक्षतान् समर्पयामि ॐ गन्धं गृहाण सुरभिमन्धकासुरसूदन कुङ्कुमदिसमायुक्तं कुलाचलनिकेतन ॥ दिव्य परिमल विभूति चन्दन कुंकुमम् समर्पयामि

vastrārtham mangalākshatān samarpayāmi upavītārtham mangalākshatān samarpayāmi

Aum gandham grihāņa surabhim andhakā surasūdana, kunkumadi samāyuktam kulāchalaniketana divya parimala vibhūti chandana kunkumam samarpayāmi

We give you this auspicious unbroken rice, our magnificent Lord, that you may enjoy resplendent clothing. We give you auspicious unbroken rice, Lord Ganesa, that you may be handsomely adorned with a white, cotton sacred thread. Aum. O Lord, the destroyer of the demon Andhakāsura, you who resides in the Himalayas, please accept the good smelling chandana with kunkuma and choice offerings.

Dress the Deity. Offer a pinch of unbroken rice while chanting each of the first two lines. Repeat the third and fourth lines over and over as you decorate the Deity with flowers. The last line is recited once while applying vibhūti (holy ash), chandana (sandalpaste) and kunkuma. (red powder).

#### अर्घ्यम Arghyam

Washing the Lord's Feet and Hands

# पादयोः पाद्यं समर्पयामि । हस्तयोः अर्घ्यं समर्पयामि।

pādayoh pādyam samarpayāmi hastayoh arghyam samarpayāmi

> आचमनम Āchamanam

Offering Water to **Quench His Thirst** 

# ॐ भूर्भुवः सुवः आचमनीयं समर्पयामि।

Aum bhūr-bhuvah suvah āchamanīyam samarpayāmi

Aum! In all three worlds, we humbly offer you fresh, pure water for sipping.



Offer a spoonful of pure water to Ganeśa. Visualize His accepting it in His Hand and sipping it.



While ringing the bell and reciting this verse, dip a flower into the tīrtha water and gently sprinkle the Deity. Do this three times or more. Hold the flower in your right hand in the mrigi mudrā, the stem between your third and fourth fingers. If the altar design allows, you may pour water over the mūrti, rather than sprinkling it during this chant.











### पष्पम् Pushpam

Offering Flowers

# तदुपरि मङ्गलाक्षतान् समर्पयामि । पूजार्थं नानाविधपत्र पृष्पाणि समर्पयामि ।

tadupari mangalākshatān samarpayāmi pūjārtham nānāvidhapatra pushpāņi samarpayāmi

We now offer this auspicious unbroken rice. And for the fulfillment of our devotion, we offer many kinds of fresh, blooming flowers, our peerless Lord.

A pinch of rice is offered with the first line. A handful of flowers is offered with the second.





Offering Incense

ॐ वनस्पत्युद्भवैः दिव्यैः नानागन्धसमन्वितैः। आघ्रेयधूपदीपानां धूपोऽयं प्रतिगृह्यताम् ॥ दशाङ्गं गुग्गुलोपेतं सुगन्धं सुमनोहरम्। आघ्रेयःसर्वदेवानां धूपोऽयं प्रतिगृह्यताम् ॥ धूपमाम्रापयामि धूपानन्तरमाचमनीयं समर्पयामि मङ्गलाक्षतान् समर्पयामि

Aum vanaspatyudbhavaih divyaih nānāgandhasamanvitaih,

āghreyadhupadīpānām dhupo-yam pratigrihyatām. daśāngam guggulopetam sugandhan sumanoharam, āghreyah sarvadevānām dhūpo-yam pratigrihyatām. dhupamaghrapayami

dhupanantaram achamaniyam samarpayami mangalākshatān samarpayāmi

The finest incense, of magical qualities, of full and varied fragrances, Lord Ganesa, we set aflame and offer to you in this, our home. Incense of the finest resins and perfumes, incomparable in sweetness and aroma, to be inhaled and enjoyed by you and all the Gods and *devas*, we offer to you in this, our home. Eagerly we offer to you, our resplendent Lord, fine resin incense, of heavenly odor, bewitching to the mind, rising out of a ghee-fed flame. We offer it to you in this, our home. This fine incense we have duly



offered for your pleasure. And we again offer you cool, sweet water for sipping and auspicious unbroken rice.

During this chant, make three circles before the Deity with lighted incense held in your right hand while ringing the bell with your left hand. Complete the third circle and trace an Aum as you chant the fifth line, dhupamaghrapayami. At that point raise the incense higher and ring the bell louder. Put the incense down, and recite the next two lines. With the first, water is offered, with the second, a pinch of rice.

## टीपम Dīpam

Offering The Light

ॐ साज्यवर्तित्रयोपेतं प्राज्यमङ्गलदायकं । दीपं पश्य दयाराशे दीनबन्धो नमोऽस्तु ते ॥ ॐं आवाहिताभ्यः सर्वाभ्यो देवताभ्यो नमः । दिव्य मङ्गलदीपं सन्दर्शयामि । दीपानन्तरमाचमनीयं समर्पयामि मङ्गलाक्षतान् समर्पयामि ।

aum sājyavarti trayopetam prājyamangala dāyakam, dīpam paśva davārāśe dīnabandho namo-stu te. aum āvāhitabhyah sarvabhyo devatabhyo namah, divya mangala dīpam sandarsayāmi, dīpānantaramāchamanīyam samarpayāmi, mangalākshatān samarpayāmi

O the Compassionate, the friend of devotees! See this lamp offered which is lighted with ghee and three wicks and which is the provider of abundant auspiciousness.

नैवेदाम् Naivedyam	Offering Food
सत्यं त्वर्तेन (chant in कृतं त्वा सत्येन (chan	morning) nt if evening) परिषिञ्चामि ।
ॐ अमृतमस्तु अमृतोग	
ॐं गणेशाय स्वाहां ।	ॐं गणेशाय स्वाहीं ।
ॐं गणेशाय स्वाहाँ।	
	(1

satyam tvartena (chant if in morning) (if evening) parishiñchāmi ritam tvā satyena Aum amritamastu amritopastaranamasi svāhā Aum gaņeśāya svāhā, Aum gaņeśāya svāhā, Aum gaņeśāya svāhā

We add Truth to Truth. Aum. May this sweet and pungent food be transformed into nectar. We humbly offer to you this food.

While reciting the first part of the mantra, uncover the food offering. Then, while chanting the last line and





#### Salutations to you!

Aum! Salutations to all the Gods invoked! This divine, auspicious light we offer to you. After that, we offer you pure water for sipping and auspicious unbroken rice.

Offer the oil light to Lord Ganesa and ring the bell as vou chant this hvmn. As with the incense, circle three times then draw the Aum with the flame. Then raise the flame and ring the bell louder, then stop ringing. Offer water, then a flower or a pinch of rice.



ringing the bell, circle a spoonful of water over the food and offer it to the Deity. While ringing the bell softly, gently waft the aroma and vital essences of the food or fruit toward the Deity. Do this by sweeping the right hand over the food with a flower held between your fingers, stem upward. The palm is facing downward as it moves over the food, then rotates upward as the sweep approaches the Deity, bringing the aroma and prana toward His nose and mouth. As you complete the third line, gently toss the flower toward the feet of the Deity at the end of the sweep with all the love in your heart.



# ॐ आवाहिताभ्यः सर्वाभ्यो देवताभ्यो नमः । नानाविधमहानैवेद्यं निवेदयामि । यथाशक्तिसमर्पितमहानैवेद्यम् कृपया स्वीकुरु ।

Aum āvāhitābhyaḥ sarvābhyo devatābhyo namaḥ, nānā vidha mahānaivedyaṁ nivedayāmi, yathāśakti samarpita mahānaivedyam kṛipayā svīkuru

Aum! Salutations to all the Gods invoked! Because we are offering you our very best, Lord Ganeśa, in all sincerity and love, please consider the essence of this food as among the finest meals you have ever received. To the best of our ability in the worship of you, we offer this food and humbly beg that you will receive it.

विघ्नेश्वराष्टोत्तर

शतनामावलिः


Vighneśvarāshtottara

Śatanāmāvalih

**Chanting Ganesa's** 

108 Names

Ringing the bell loudly as you recite the above chant, pick up a flower or a pinch of rice and hold it at chest height in the fingertips of the right hand. As the last word is spoken, gently release the rice or flower at the feet of the Deity. Then put down the bell and raise your hands above your head in devout prayer that Gaṇeśa will accept the meal. While your hands are raised, close your eyes and visualize Gaṇeśa accepting and partaking of the meal. After a moment, lower your hands and intone Aum quietly.





विनायकाय
विघ्वराजाय
गौरीपुत्राय
गणेश्वराय
स्कन्दाग्रजाय
अव्ययाय
पूताय
दक्षाय
अध्यक्षाय
द्विजप्रियाय
अग्निगर्वच्छिदे
इन्द्रश्रीप्रदाय
वाणीप्रदाय
अव्ययाय
सर्वसिद्धिप्रदाय
सर्वतनयाय
शर्वरीप्रियाय

	Vināyakāya the remover (of obstacles)	Ę
	Vighnarājāya the ruler of obstacles	र
	Gaurīputrāya the son of Gaurī	Ì
	Ganeśvarāya the lord of categories	3
• {	SkandāgrajāyaSkanda's elder brother	f
	Avyayāya the inexhaustible one	
	Pūtāya the pure one	2
	Dakshāya the dexterous one	1
	Adhyakshāyathe great presider	5
	Dvijapriyāya who loves the twice-born	3
दे	Agnigarvacçhide who destroyed fire's ego	100
	Indraśripradāya who restored Indra's wealth	1
	Vāņīpradāya who gives eloquence	•
	Avyayāya the inexhaustible one	
य	Sarvasiddhipradāyagiver of fulfillment	1
	Sarvatanayāya the son of Śiva	٦
	Śarvarīpriyāya loved by Pārvatī	Ę

fobstacles)	सर्वात्मकाय
obstacles	सृष्टिकर्त्रे
of Gaurī	देवाय
categories	अनेकार्चिताय
er brother	शिवाय
stible one	शुद्धाय
pure one	बुद्धिप्रियाय
erous one	शान्ताय
t presider	ब्रह्मचारिणे
vice-born	गजाननाय
fire's ego	द्वैमातुराय
i's wealth	मुनिस्तुताय
eloquence	भैक्तविघ्ववि
stible one	नाशनाय
ılfillment	एकदन्ताय
on of Śiva	चतुर्बाहवे
y Pārvatī	चतुराय

In this section of the pūjā, chant the "garland of

Ganesa's 108 names." As you intone each name, of-

fer with your right hand a flower, some flower pet-

Deity, each delineating an aspect of His wondrous

nature. Each name is preceded by the mantra Aum

Vināyakāya Namah (pronounced, "na-ma-ha").

and followed by namah, meaning "obeisance, adora-

tion or homage to." Thus the first line is chanted Aum

als or a pinch of rice. The names are attributes of the

शक्तिसंयुताय लंबोदराय शूर्पकर्णाय हरये ब्रह्मविदुत्तमाय कालाय ग्रहपतये कामिने सोमसूर्याग्रि लोचनाय पाशाङ्कृश्च धराय चण्डाय गणातीताय निरञ्चनाय अकल्मषाय स्वयंसिद्धाय सिद्धार्चित पदाम्बुजाय बीजपुर फलासक्ताय वरदाय शाश्वताय कतिने द्विजप्रियाय वीतभयाय गदिने चक्रिणे इक्षुचापधृते श्रीदाय

अजाय

श्रीपतये

उत्पलकराय

स्तृतिहर्षिताय

Śaktisamyutāya united with power	2
Lambodarāyawho has a large belly	
Śūrpakarņāya with fan-like ears	7
Haraye destroys evil with lion-like courage	5
Brahmaviduttamāya foremost knower of God	•
Kālāya the master of destiny	٦
Grahapatayelord of planets	
Kāmine who is love	2
Somasūryāgni lochanāya	τ
whose eyes are the moon, sun and fire	ą
Pāśāṅkuśa dharāya	3
who holds a noose and a goad	\$
Chaṇḍāya who is fierce-looking	र
Guṇātītāya who transcends qualities	9
Nirañjanāya who is without blemish	
Akalmashāya who is without impurity	1
Svayamsiddhāyaself-fulfilled, perfect	ł
Siddhārchita padāmbujāya	R
whose lotus feet sages worship	ą
Bījapūraphalāsaktāya	
who is fond of pomegranates	
Varadāya the boon giver	ā
Śāśvatāya the eternal, unchanging one	ē
Kritine the skillful one	2
Dvijapriyāya fond of the twice-born	
Vītabhayāya who is fearless	τ
Gadine who wields the mace	
Chakrine who wields a discus	\$
Ikshuchāpadhrite	ſ
who holds a sugarcane bow	-
Śrīdāyathe bestower of wealth	ſ
Ajāya the unborn one	•
Utpalakarāya	
who holds a proud blue lotus flower	₹
Śrīpataye the Lord of wealth	र
Stutiharshitāya who delights in praise	र



जटिलाय कलिकल्मष नाशनाय चन्द्रचूडामणये

कान्ताय पापहारिणे समाहिताय आश्रिताय श्रीकराय श्रीकराय सौम्याय भक्तवाञ्छित दायकाय हान्ताय केवल्य सुखदाय सच्चिदानन्द

विग्रहाय ज्ञानिने दयायुताय दान्ताय ब्रह्मद्वेष विवर्जिताय प्रमत्तदैत्य भयदाय श्रीकण्ठाय विब्धेश्वराय रामार्चिताय विधये नागराज यज्ञोपवीतवते स्थूलकण्ठाय स्वयं कर्ते सामघोषप्रियाय



77 1- 1 11

Kuladribhrite
who supports Himālaya, His family's mountain
Jațilāya who has matted hair
Kalikalmasha nāśanāya
the destroyer of sins in the Kaliyuga
Chandrachūḍāmaṇaye
who wears a moon upon his head
Kantaya the beloved, loving one
Pāpahāriņe the consumer of sins
Samāhitāya absorbed in meditation
Āśritāya who is our refuge
Śrikarāya who manifests prosperity
Saumyāyathe amiable one
Bhaktavāñçhita dāyakāya
the grantor of devotees' desires
Śāntāyathe peaceful one
Kaivalya sukhadāya
bestower of unsullied liberation
Sacchidānanda vigrahāya
embodiment of existence-knowledge-bliss
Jñāninethe great wisdom
Dayāyutāya full of compassion
Dāntāya who has self-control
Brahmadvesha vivarjitāya
who is free from aversion to knowledge
Pramattadaitya bhayadāya
who brings terror to demons
Śrīkaṇṭhāya with beautiful throat
Vibudheśvarāya Lord of the Wise
Rāmārchitāya worshiped by Rāma
Vidhaye who is the destiny of all
Nāgarāja yajñopavītavate
whose sacred thread is a king cobra
Sthulakanthaya of stout neck
Svayamkartre who is self-created
Sāmaghoshapriyāya
who loves the sound of Sāma Veda

परस्मै	Parasmai who is supreme
स्थूलतुण्डाय	Sthūlatuņḍāya who has a stout trunk
अग्रेण्यँ	Agranye the leader
धीराय	Dhirāya the courageous one
वागीशाय	Vāgīśāya the Lord of speech
सिद्धिदायकाय	Siddhidāyakāya bestower of fulfillment
दूर्वाबिल्व	Dūrvābilva priyāya
प्रियाय	who loves dūrvā grass and bilva leaves
अव्यक्तमूर्तये	Avyaktamūrtaye
e -	the manifestation of the Unmanifest
अद्भुतमूर्तिमते	Adbhutamūrtimate of wondrous form
शैलेन्द्रतनुजोत्सङ्ग खेलनोत्सुकमानसाय	
Śailendratanujotsaṅga khelanotsukamānasāya	

# स्वलावण्यसुधासारजित मन्मथविग्रहाय

समस्त

मायिने

हृष्टाय

तुष्टाय

प्रसन्नात्मने सर्वसिद्धि

प्रदायकाय

जगताधार

मुषिकवाहन

**Svalāvaņyasudhāsārajita manmathavigrahāya** ... who defeated Manmatha, the God of love, by His sweet beauty

	Samasta jagadādhārāya
ाय	the supporter of all the worlds
	Mayine the source of illusory power
ाय	Mūshikavāhanāya who rides the mouse
	Hrishtayathe joyful one
	Tushțāya the contented one
	Prasannātmane the bright kindly-souled one
	Sarvasiddhi pradāyakāya
Г	the grantor of all fulfillment



#### which are nothing but the blooming divine powers, is blessed with a blooming, beautiful life of perfection, progeny and cattle. One who realizes this principle and realizes the source from whom all these powers have

The one who understands

the beauty of the blooming

powers of the Supreme Be-

ing is blessed with beauti-

ful, blooming life, progeny

certainly the bloom of those

and cattle. The moon is

powers. One who realizes

the qualities of the moon,

this principle and realizes the source from whom all these powers have come himself becomes the abode of those divine powers. Aum, salutations, Lord Mahāgaņeśa, we respectfully offer you this flower mantra.

While chanting this mantra, hold a handful of flowers before you in añjali mudrā, hands cupped loosely around the flowers at chest height. Recite the verses with adoration. As you intone the last word, samarpayāmi, lower your hands (as shown in the photo) and toss the flowers into the air above the murti, sending a shower of blossoms upon the God with feelings of gratitude and loving devotion.

# आरती Āratī

Worship With Flame

ॐ साज्यं त्रिवर्त्तिसंयुक्तं वहिना योजितं मया। गृहाण मङ्गलारतिं ईशपुत्र नमोऽस्तु ते॥ ॐ आवाहिताभ्यः सर्वाभ्यो देवताभ्यो नमः। दिव्यमङ्गलदीपं सन्दर्शयामि। आचमनीयं समर्पयामि। मङ्गलाक्षतान् समर्पयामि।

aum sājyam trivartisamyuktam vahninā yojitam mayā, grihāņa mangalāratim īša putra namo-stu te. aum āvāhitābhyah sarvābhyo devatābhyo namah divya mangaladīpam sandaršayāmi āchamanīyam samarpayāmi mangalākshatān samarpayāmi

O Gaṇapati, Son of God Śiva, please accept this auspicious *āratī* prepared by me with ghee, three wicks and fire. My salutations to you! Aum! Salutations to all the Gods invoked! This divine, auspicious light we offer to you. After that, we offer you pure water for sipping and auspicious unbroken rice.

During this chant, hold the lit oil lamp or camphor burner in your right hand and the bell in your left. While ringing the bell and slowly reciting the āratī mantra, make three circles clockwise before Gaņeśa with the flame. Stop at the top of the third circle, lower the lamp slightly and trace the symbol of Aum in Sanskrit or in your native language.

Then lift the flame slightly above the Aum that you placed in the ākāśic ether and ring the bell louder for all three worlds to hear. Keep ringing loudly while chanting the above two-line salutation to the devas ("āvāhitābhyaḥ ... sandarśayāmi"). Put down the bell and the lamp and then, with the flame still burning, offer a spoonful of water with "āchamanīyam samarpayāmi," then a pinch of rice with "mangalāshatān samarpayāmi."

## रक्षधारणम् Prayer for Rakshadhāranam Protection

# इन्द्र स्तोमेनपञ्चद्शेन॒ मध्यमिदं वातेन॒ सगरेण रक्ष रक्षां धारया॒मि ।

indra-stomena pañchadasena madhyamidam vātena sagareņa raksha rakshām dhārayāmi O Indra, Lord of material and spiritual prosperity, please protect the space between the heavens and earth as well as the mind between the body and the soul with the help of fifteen noble powers and virtues (five *prāṇas*, five *jñānendriyas* and five *karmendriyas*). Your protection and blessings sustain me.

As you recite this mantra, make three circles above the burning flame with a flower held in the right hand, stem upward (photo next page).With the last words, toss the flower gently toward the Deity and place your hands in añjali mudrā while facing the altar. Now offer the flame at chest level to all present, allowing each to draw both hands through it and lightly touch the eyes three times (photo next page, upper right). The Gods and devas can see us

मन्त्र पुष्पम् Mantra Pushpam Worship With Flowers

who is happy to play in the lap of His mother,


Pārvatī, daughter of the mountain Lord

ॐ यीऽपां पुष्प्र्यं वेदं । पुष्पंवान् प्रजावींन् पशुमान् भंवति । चन्द्रमावा अपां पुष्पर्मं । पुष्पंवान् प्रजावीन् पशुमान् भंवति । य एवं वेदं । योंऽपामायतनां वेदं । आयतनवान् भवति ॥ ॐ श्री महागणेश्वराय नमः मन्त्रपुष्पाञ्जलिं समर्पयामि ।

Aum yoʻ-pām pushpam veda, pushpavān prajāvān pasumān bhavati, chandramāvā apām pushpam, pushpavān prajāvān pasumān bhavati, ya evam veda, yoʻ-pāmāyatanam veda, āyatanavān bhavati.

Aum Śrī Mahāgaņeśvarāya namaķ mantra pushpāñjalim samarpayāmi





through the flame and send blessings. If especially honored persons are present, such as one's guru, parents or teacher, take the flame first to them. Then proceed clockwise to the others. In some cases, the pujārī may stand near the altar while devotees come forward to receive the flame. If no one is attending the pūjā, you may personally draw blessings from the flame, but not otherwise. Finally, present the flame once more to the Deity, then extinguish it with a wave of the right hand or by snuffing it out with a flower.



अर्पणम् Arpaņam

Final Consecration


# अनया यथा शक्ति कृत (state period of day) पूजया भगवान् सर्व देवात्मकः श्री महागणेश्वराः सुप्रीतः सुप्रसन्नो वरदो भवतु

anayā yathā śakti krita (*state period of day from list on page I-4*) pūjayā bhagavān sarva devātmakaḥ śrī mahāgaṇeśvaraḥ suprītaḥ suprasanno varado bhavatu

To the best of our ability we have performed this (state time of day)  $p\bar{u}j\bar{a}$  and worshiped you, dear Lord, the brightest of all the Gods. May it please you. May it be enjoyed by you. Surrounded by your presence, we place ourselves in your care, loving Ganeśa. Before reciting the above verse, place a pinch of rice in your left palm, then transfer it to the right palm. Add to the rice three spoonfuls of water and close the hand (left photo). Hold the rice before you as you face the Deity, the left hand under the right hand, and recite the mantra. As you intone the last words, let the rice and water fall into the tīrtha cup (right photo). The sacraments may then be given out in the following order: holy ash, blessed water, sandalpaste, red powder, food and flowers. If no one is attending the pūjā, you may partake of the sacraments yourself, but not otherwise. If many devotees are attending, a second person may help pass out the sacraments, except for the holy ash, which is always given by the person who performed the pūjā.







Sharing the blessed offerings: at left holy ash is distributed, a small pinch into the right hand of each devotee; at right, the father of this household applies the sacred dot on his daughter's forehead.

Below, the family offers final prayers at the conclusion of their morning puja.

#### विसर्जनम् Visarjanam

Farewell and Apologies

ॐ आवाहनं न जानामि न जानामि विसर्जनम्। पूजाञ्चैव न जानामि क्षम्यतां परमेश्वर ॥ मन्त्रहीनं क्रियाहीनम् भक्तिहीनं सुरेश्वर । यत् पूजितं मया देव परिपूर्णं तदस्तु ते । अन्यथा शरणम् नास्ति त्वमेव शरणम् मम । तस्मात् कारुण्यभावेन रक्ष रक्ष गणेश्वर ॥ ॐ तत् सत् ॐ

Aum āvāhanam na jānāmi na jānāmi visarjanam, pūjānchaiva na jānāmi kshamyatām parameśvara. mantrahīnam kriyāhīnam bhaktihīnam sureśvara, yat pūjitam mayā deva paripūrņam tadastu te, anyathā śaraņam nāsti tvameva śaraņam mama, tasmāt kāruņyabhāvena raksha raksha gaņeśvara. Aum tat sat Aum.

O Lord, we do not know the proper means of inviting you or, when taking our leave, how to wish you farewell. A full knowledge of priestly rites has not been imparted to us, so you must overlook and forgive any mistakes or omissions. We know little of mantras or pious conduct, and we are strangers to true bhakti. Nonetheless, please forgive us and regard our attempts as exact and complete—because you are our only refuge. With your compassionate nature, Lord Ganeśa, we beseech you, please protect those who pray. That which is Truth is Aum.

añja wor Aun toge It is min dut ized the that stro dail form fina





This concluding apology is recited with hands in añjali mudrā. It is a formal and devout end to the worship service. As the final words, "Aum tat sat Aum," are spoken, it is customary to clap your hands together three times. All may now prostrate.

It is traditional and most uplifting to meditate for a few minutes after the pūjā, rather than rushing offer to daily duties. There is great personal benefit in such internalized worship, eyes closed, mind still, following, deep within yourself, the prāṇas that the pūjā has created. Externalized worship is the bhakti path; internalized worship is the yoga path. Both together make the complete circle that sustains devotees in their spiritual life, making them strong and kindly in moving the forces of the world in their daily life. This dual-pronged effort towards self-transformation and right living is the very foundation for the final goal of all seekers: moksha, freedom from rebirth.